

Software Architecture



ATAM Case study (Architecture evaluation)

Viswanathan Hariharan

BITS Pilani





Software projects come in different colours and shapes



Functionality enhancements Complex mission critical

Improve response time Add Loyalty module

Build a satellite system

Introduction

Review techniques differ



Functionality enhancements

Self evaluation

Peer review

Complex mission

critical


External review







Architecture Trade-off Analysis Method







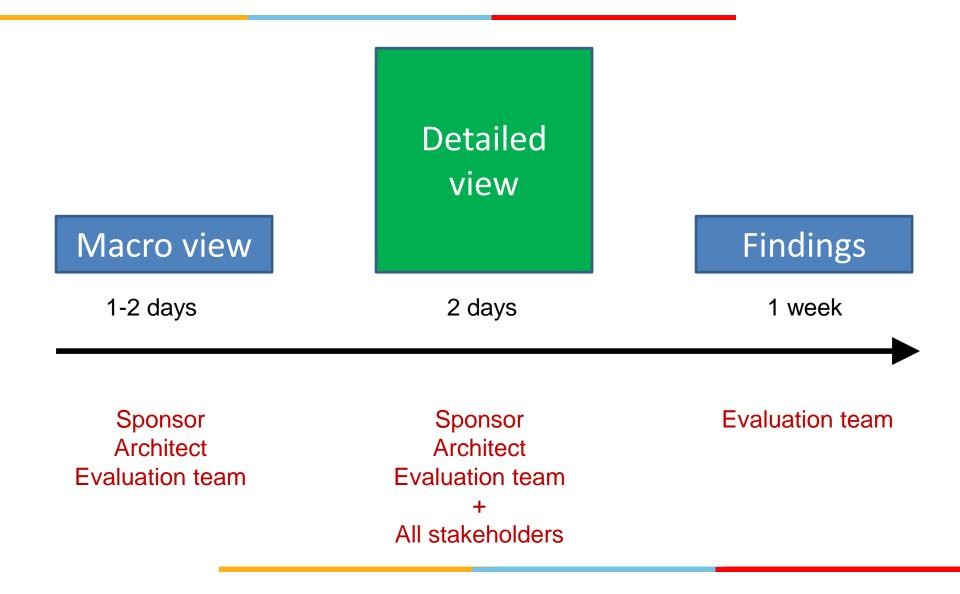
Reviewers: External, from different organization

Unbiased opinion

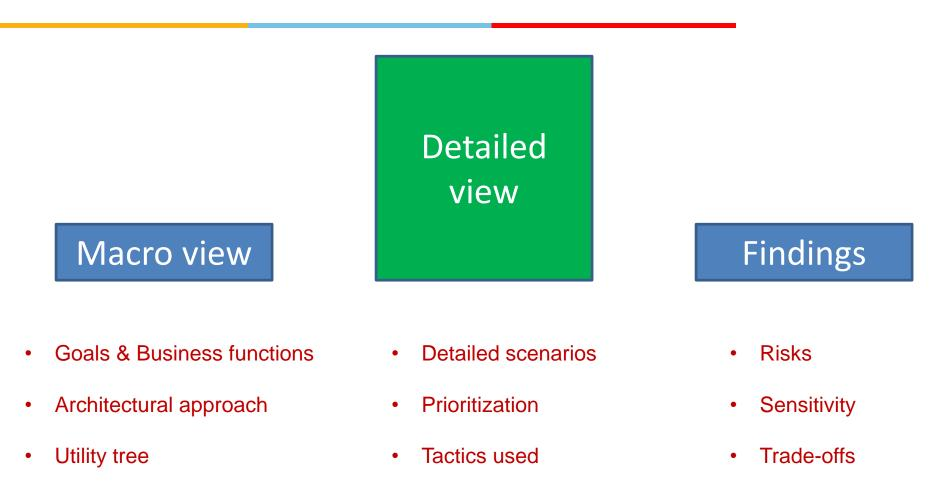
Independent perspective



Process steps...



Process steps...



innovate achieve lead







Judiciary system

- Goal: Improve efficiency of court operations
- Functions: Filing case, Proceedings, Judgement
- Quality attributes: Security of information, Usability

Macro view

- Goals & Business functions
- Architectural approach
- Utility tree

Utility tree

| Quality | Attrubute | Scenrario | Business | Architect |
|-------------------|-----------------------------|---|----------|-----------|
| attribute | refinement | | value | ure |
| | | | | impact |
| Security | Integrity | The proceedings should not be lost or tampered with by unauthorized people, including those working in the court (1) | High | High |
| Usability | Workflow | Once the staff enter the proceedings, it should come to the concerned judge for review, changes and approval (3) | High | High |
| Modifiabil ity | Criteria specification | The cases should be intelligently scheduled considering the age of the case, criticality, etc. (4) | Medium | Medium |
| Usability | Status notification | The system should send notification to the concerned lawyer and parties when hearings are scheduled (5) | High | High |
| Performan ce | Response time | Proceedings will consist of text, photos, images & videos (b) | Medium | Medium |
| Usability | Understanding user model | Information can be categorized as evidence, arguments, facts, etc. System should aid in the entry of such information and make the data entry efficient (2) | High | Low |
| Usability | Intuitiveness | Registering a case should be very easy (2) | High | Medium |
| Usability | Status notification | I should be notified about the hearing date (5) | High | High |
| Usability | Understanding user model | I should be able to upload documents (2) | High | Low |
| Usability | Status notification | I should be notified when the proceedings are posted and I should be able to view them in chronological order (2) | High | High |
| Usability | Intuitiveness | I should be able to file affidavits and petitions online (2) | High | Low |



Process steps





- Detailed scenarios
- Prioritization

Voting

Tactics used



Process steps



- Risks: Ex. Certain data access services are not secure enough. Hackers can get access to private data (such as date of birth) using these services.
- Sensitivity: Ex. An eComm system's interface to telecom gateway is sensitive to changes in gateway interface
- Trade-offs: Ex. Multiple levels of security (user pwd, txn pwd, OTP) may impact usability.

Findings

- Risks
- Sensitivity
- Trade-offs



Case study: CAAS

Common Avionics Architecture System

Rockwell Collins

Building trust every day

Case study: CAAS



Common Avionics Architecture System



https://youtu.be/da9MHLeTwvY

Case study: CAAS Common Avionics Architecture System



innovate

lead

CAAS Cockpit integrates multiple sub-systems - communications, navigation, weapons, mission sensor

Ref:

https://www.rockwellcollins.com/Products_and_Services/Defense/Avionics/Integrated_Cockpit_Solutions/Common_Avionics_Architec ture_System.aspx

Rockwell Collins avionics management



system caters to different types of helicopters







Two different proprietary avionics systems were in use

This resulted in greater effort to enhance and maintain

Case study: CAAS Common Avionics Architecture System



Goal

Create a scalable system that meets the needs of multiple helicopter cockpits to address modernization issues

- 1. Easier to maintain
- 2. Allow third-party upgrades
- 3. Provide a common 'look and feel'

Case study: CAAS Common Avionics Architecture System



Approach

Use a single, open, common avionics architecture system for all platforms to reduce the cost of ownership

CAAS: Quality attributes



Availability

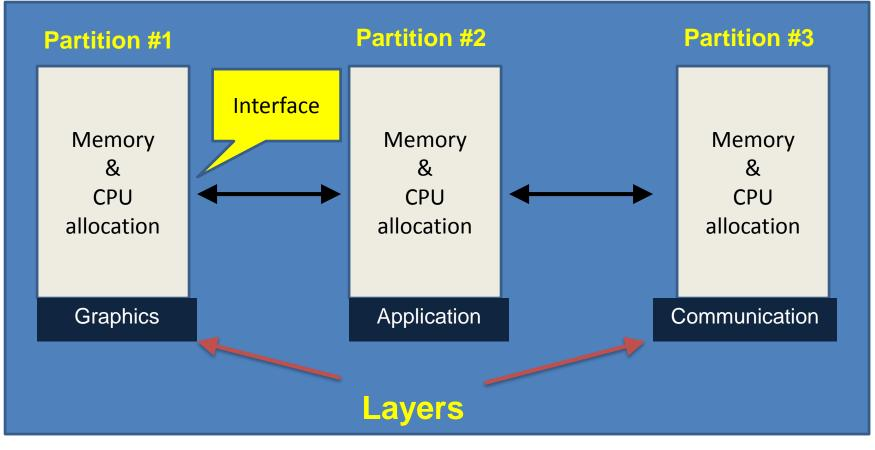
Performance

Maintainability

CAAS: Architectural approach



Sample structure within a system

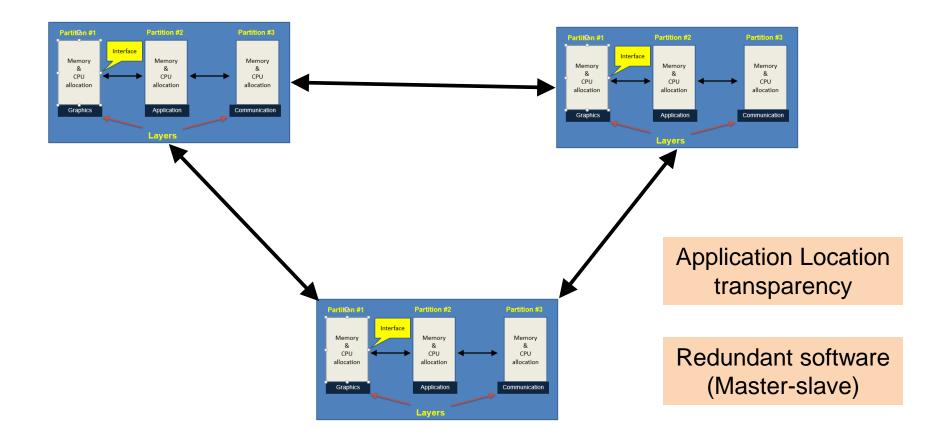


POSIX based system

CAAS: Architectural approach



Distributed system





CAAS Utility tree

Table 1: Utility Tree for the Availability Quality Attribute

| Phase 1: Quality Attribute Utility Tree | | | | |
|---|--|--|--|--|
| Quality Attribute | availability | | | |
| Attribute Concerns | The OFP doesn't crash. | | | |
| Scenarios | Invalid data is entered by the pilot, and the system does not crash. Invalid data comes from an actor on any bus, and the system does not crash. When a 1.9-second power interruption occurs, the system will execute a warm boot and be fully operational in 2 seconds. | | | |
| Attribute Concerns | graceful degradation in the presence of failures | | | |
| Scenarios | A loss of Doppler occurs, the pilot is notified, and the Doppler timer begins a countdown (for multi-mode radar [MMR] validity). A partition fails, the rest of the processor continues working, and the system continues to function. | | | |
| Attribute Concerns | no degradation in the presence of failures for which there are redundant components/paths | | | |
| Scenarios | The data concentrator suffers battle damage, and all flight-critical information is still available. The mission processor in the outboard MFD fails, and that display and the rest of the system continue to operate normally. | | | |



CAAS: Scenario generation & prioritization

| Phase 2: Brainstormed Scenarios | | | | |
|---------------------------------|--|--------------------|--|--|
| Scenario Number | Scenario Text | Number of Votes | | |
| 2 | Changes to the CAAS are reflected in the simulation and training system concurrently with the airframe changes, without coding it twice (simulation and training stakeholder). | 5 | | |
| 3 | No single point of failure in the system will affect the system's safety or performance (system architect stakeholder). | 10 | | |
| 5 | Multiple versions of the system must be fielded at the same time. Those versions should be distinguishable and should not have a negative impact on the rest of the system (system implementer stakeholder) | 1 | | |
| 9 | 75% of the CAAS is built from reused components increasing new business opportunities (from Phase 1, program manager stakeholder). | 9 | | |
| 13 | Given maximum "knob twiddling" to the level that the system's performance is degraded, the system can prioritize its flight- critical functions, so they are NOT degraded (safety | 6 | | |

| Table 2: | Brainstormed | Scenarios | from | Step | 7 |
|----------|--------------|-----------|------|------|---|
|----------|--------------|-----------|------|------|---|

| | have a negative impact on the rest of the system (system implementer stakeholder) | |
|----|--|---|
| 9 | 75% of the CAAS is built from reused components increasing new business opportunities (from Phase 1, program manager stakeholder). | 9 |
| 13 | Given maximum "knob twiddling" to the level that the system's performance is degraded, the system can prioritize its flight- critical functions, so they are NOT degraded (safety stakeholder). | 6 |
| 15 | Given the need for a second ARC231, the radio can be incorporated into the existing system by reusing existing software at minimal or no cost (requirements stakeholder). | 2 |
| 20 | An application doesn't crash, but starts producing bad data. The system can detect the errant data and when applications crash (reliability stakeholder). | 3 |

CAAS: Sample observations from analysis



There are no built-in hooks to connect to simulators.

So the software can not drive both the simulators and the actual helicopters

Sensitivity

Risk

Isolating operating system dependencies will enhance portability.

Trade-off

Letting pilots set parameters such as turbine gas temperature limits, increases flexibility but decreases safety

CAAS: Sample observations from analysis



Themes

Several scenarios dealt with performance. However performance requirements were not spelled out clearly



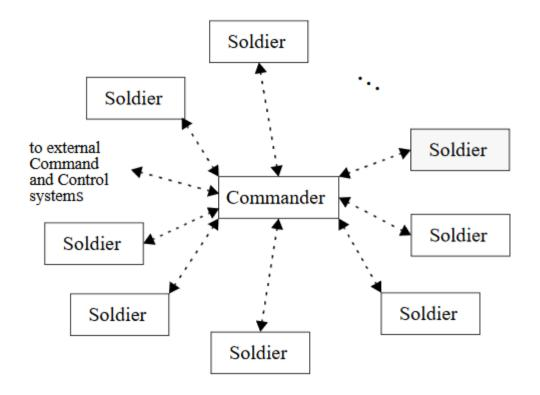
Additional risks

External evaluation can also reveal additional risks not previously imagined

Case study: Battlefield Control system

This system is used by army battalions to control the movement and operations of troops in real time in the battle-field.

lead



New risk discovered during evaluation...



The pattern of communication between Control and backup is distinct from communication with other nodes. They exchange far more data than other nodes

Risk

Enemy may detect this pattern and attack the Control node and Backup node



Conclusion

- In large and complex mission critical systems, external reviews add a lot of value
- Such reviews brings together all stakeholders
- Apart from risk identification, the exercise generates very useful artifacts about the system such as Utility tree, Scenarios, Architecture diagrams, etc.





Reference:

Rockwell Collins case study:

https://resources.sei.cmu.edu/asset_files/TechnicalNote/20 03_004_001_14150.pdf

Examples of self evaluation checklists



Availability:

- Do we have a mechanism to detect failure?
- Do we have a mechanism to switch to a backup component?
- Do we have a mechanism to inform the client about the failure?
- Do we have a mechanism to save state periodically?

Performance:

- What is the mechanism to add & remove more resources dynamically?
- If there is a common resource that is needed by multiple clients, what is the mechanism to reduce the bottleneck?

Example of Self evaluation models



How to evaluate the availability of a system that has 2 servers – one primary & one hot standby?

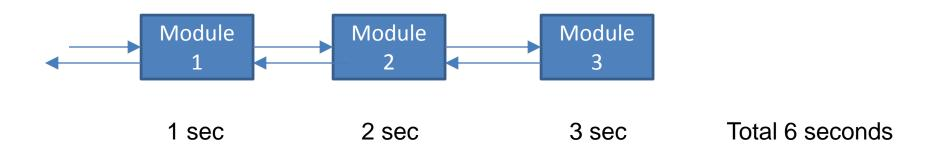
- If probability of server failure is 1% (1/100 = 0.01), what is the probability of 2 servers failing at the same time?
- Compare the availability of the system with one server and 2 servers
- Given that a server has failed, what is the probability that the second server also fails
- $P * P = P^2 = 0.01 * 0.01 = 0.0001$
- Availability = 1 Probability of failure = 1 .0001 = .9999 = 99.99% (Availability with one server = 1 0.01 = .99 = 99%)

Example of Self evaluation models



How to calculate the latency (performance)?

- Let us say, in order to satisfy a client request, the request needs to pass via 3 modules one after another.
- The latency of 1st module is 0.1 milli sec, latency of 2nd module is 0.2 milli second, latency of 3rd module is 0.3 milli second
- What is the latency experienced by the client?
- Sum of Latency of each module = 0.1 + 0.2 + 0.3 = 0.6 milli second



Architecture Trade-off Analysis Method (ATAM)



- ATAM is a method used to evaluate architecture of large systems
- It assumes that reviewers are not familiar with the business goals and the architecture of the system
- It is suitable for many domains such as
 - Finance
 - Defence
 - Automotive
 - Etc.



Participants

- Evaluation team
- Project decision makers Business stakeholder, Project manager
- Arch stakeholders Users, developers, testers, maintenance staff
- Scenario scribe Writes down scenarios discussed in the workshop
- Proceedings scribe Captures the entire proceedings including goals, architecture approach, evaluation observations



Output of ATAM

- Concise presentation of architecture
- Business goals
- Prioritized quality attribute scenarios
- Set of Risks and Non-risks
- Set of risk themes
- Mapping of architecture decisions to quality requirements (scenarios)
- Sensitivity & Trade-off points



Phases

| Phase | Activity | Participants | Duration |
|---------|----------------------------|--|--------------|
| Phase 0 | Partnership & Preparation | Eval team + Proj decision makers | Few weeks |
| Phase 1 | Evaluation | Eval team + Proj decision makers + Architect | 1-2 days |
| Phase 2 | Evaluation | Eval team + Proj decision makers + Architect + Stakeholders (view & view points) | 2 days |
| Phase 3 | Follow up (Prepare report) | Eval team | 1 week |



ATAM - Steps

Phase 1

- 1. Present ATAM Evaluation leader
- 2. Present business drivers Proj decision maker (Bus goals, major functions)
- 3. Present architecture Lead architect
- 4. Identify architectural approaches Evaluation team
- 5. Generate utility tree Eval team + Project decision makers
- 6. Analyse architectural approaches (sufficiency of architecture, risks, sensitivity & trade-off)

Phase 2

- Brainstorm & prioritize business scenarios Eval team + Project decision makers + Stakeholders
- 8. Analyze architectural approaches

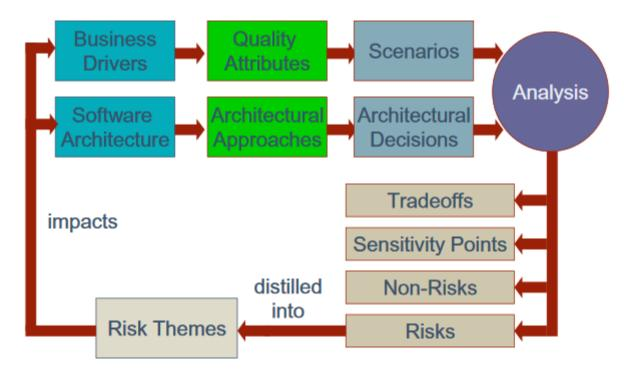
Phase 3

9. Present results



Conceptual flow of ATAM

Conceptual Flow of ATAM



Ref: http://www.sei.cmu.edu/library/assets/best_practices.pdf



ATAM - Results

Results consist of

- Arch approaches (ex. Layering, distributed processing)
- Prioritized scenarios
- Risks, Non risks (Risks are arch decisions that may lead to undesirable consequences)
- Sensitivity points & Trade-offs (arch decisions that have a marked effect on one or more Quality attributes)
- Risk themes (Systemic weaknesses in architecture)

Case study: CAAS



Common Avionics Architecture System

- Overall, the goal of the CAAS is to create a scalable system that meets the needs of multiple helicopter cockpits to address modernization issues.
- Its approach is to use a single, open, common avionics architecture system for all platforms to reduce the cost of ownership.
- This approach is based on Rockwell Collins' Cockpit Management System (CMS) in its Flight 2 family of avionics systems, augmented with IAS 2 functionality.

CAAS: Arch approaches

1. Partitioning: Partitioning of memory and utilization of CPU time (availability, safety, modifiability, testability, maintainability)

innovate

lead

- Encapsulation: used to isolate partitions. Between partitions, applications can share only their state via the network. The remote service interface (RSI) and remote service provider (RSP) are examples of encapsulation that isolate the network implementation details. (modifiability, availability)
- 3. Interface strategy: Accessing components only via their interfaces is strictly followed. Besides controlling interactions and eliminating the back-door exploitation of changeable implementation details, this strategy reduces the number of inputs and outputs per partition. (modifiability, maintainability)
- 4. Layers: used to partition and isolate high-level graphics services (portability, modifiability)
- 5. Distributed processing: Predominantly, a client-server approach is used to decouple "parts" of the system. Also, the Broadcast feature is used to broadcast information periodically. (maintainability, modifiability)